# **Kingsley® Technical Specification**

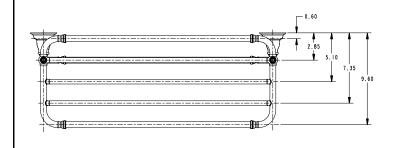
## **Hotel Shelf**

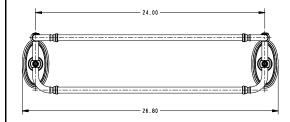
## **B5494**

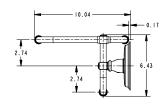
### **Stock Numbers:**

- YB5494BN- Hotel Shelf **Brushed Nickel Finish**
- YB5494CH Hotel Shelf Chrome Finish
- YB5494ORB Hotel Shelf Oil Rubbed Bronze Finish

### **Dimensions:**







#### **Materials:**

Hotel Shelf posts are constructed of zinc. Bar is stainless steel.

a Division of 🚺 MOEN

### **Installation Instructions:**

- Remove the mounting post from the body by loosening the setscrew. 1.
- 2. Position the mounting template on the wall in the desired location. Using a level, align the template and tape it to the wall.
- 3. Drill pilot holes in marked location, remove template from wall
- Attach mounting post to wall using anchors in predrilled pilot holes 4.
- 5. Tighten all screws.
- 6. Place each post over the mounting plate with setscrew down. Tighten both setscrews.

#### **Cleaning Instructions:**

To preserve the fine finish of this product, clean only with a soft damp cloth. Dry well. Do not use commercial or abrasive cleaners.

Stock Number:

Hotel Shelf

By Creative Specialties

25300 AL MOEN DRIVE • NORTH OLMSTED, OH 44070 CORPORATE HEADQUARTERS: (800) 321-8809 • FAX: (800) 848-6636 INTERNATIONAL: (440) 962-2000 • FAX: (440) 962-2726 CUSTOMER SERVICE (USA): 800-882-0116 • FAX: (888) 379-2720 WWW.MOEN.COM

©Copyright Creative Specialties International